





WE UNDERSTAND.

NEUROSURGERY

proGAV® 2.0
IN TOUCH WITH YOU









Valve adjustments are performed postoperatively in 45% of the cases.

In 19 - 44% of the cases further pressure adjustments will follow during later treatment (1, 2).



Every valve adjustment is a challenge, both for the patient and the treating hospital staff. Diagnosis and adjustments are often only possible after a radiological examination, which is both time-consuming and costly. In addition to the journey to the clinic, the patient has to wait for treatment, often also accept radiation exposure (1). This makes it all the more important that valve adjustments are user-friendly and convenient.

- (1) Bailey NO, Luciano M, Ward MV, Lilienfeld S, Anderson WN, Black P. A Nonradiographic System for Assessing Pressure for the Codman-Hakim Programmable Valve. Neurosurgery. 2010 Sep;67(3 Suppl Operative):ons96-100; discussion ons100-1.
- (2) Sprung C, Schlosser HG, Lemcke J, Meier U, Messing-Jünger M, Trost HA, Weber F, Schul C, Rohde V, Ludwig HC, Höpfner J, Sepehrnia A, Mirzayan MJ, Krauss JK. The adjustable proGAV shunt: a prospective safety and reliability multicenter study. Neurosurgery. 2010 Mar;66(3):465-74.

proGAV® 2.0 VALVE AND SOFT TOUCH TOOLS



the patient.





Miethke gravitational valves offer a high protection against overdrainage complications in hydrocephalus therapy (6-8).





- (3) Allin DM, Czosnyka ZH, Czosnyka M, Richards HK, Pickard JD. In vitro hydrodynamic properties of the Miethke proGAV hydrocephalus shunt. Cerebrospinal Fluid Res. 2006 Jun;3:9.
- (4) Miyake H. Shunt Devices for the Treatment of Adult Hydrocephalus: Recent Progress and Characteristics. Neurol Med Chir (Tokyo). 2016 May 15;56(5):274–83.
- (5) Chari A, Czosnyka M, Richards HK, Pickard JD, Czosnyka ZH. Hydrocephalus shunt technology: 20 years of experience from the Cambridge Shunt Evaluation Laboratory. J Neurosurg. 2014 Mar;120(3):697-707.
- (6) Lemcke J, Meier U, Müller C, Fritsch MJ, Kehler U, Langer N, Kiefer M, Eymann R, Schuhmann MU, Speil A, Weber F, Remenez V, Rohde V, Ludwig HC, Stengel D. Safety and efficacy of gravitational shunt valves in patients with idiopathic normal pressure hydrocephalus: a pragmatic, randomised, open label, multicentre trial (SVASONA). J Neurol Neurosurg Psychiatry. 2013 Aug;84(8):850-7.
- (7) Freimann FB, Vajkoczy P, Sprung C. Patients benefit from low-pressure settings enabled by gravitational valves in normal pressure hydrocephalus. Clin Neurol Neurosurg. 2013 Oct;115(10): 1982-6.
- (8) Suchorska B, Kunz M, Schniepp R, Jahn K, Goetz C, Tonn JC, Peraud A. Optimized surgical treatment for normal pressure hydrocephalus: comparison between gravitational and differential pressure valves. Acta Neurochir (Wien). 2015 Apr;157(4):703–9.

proGAV® 2.0 FUNCTIONALITY OF THE VALVE





The adjustment unit is adjustable in 1 $\rm cmH_2O$ steps between 0 and 20 $\rm cmH_2O$.

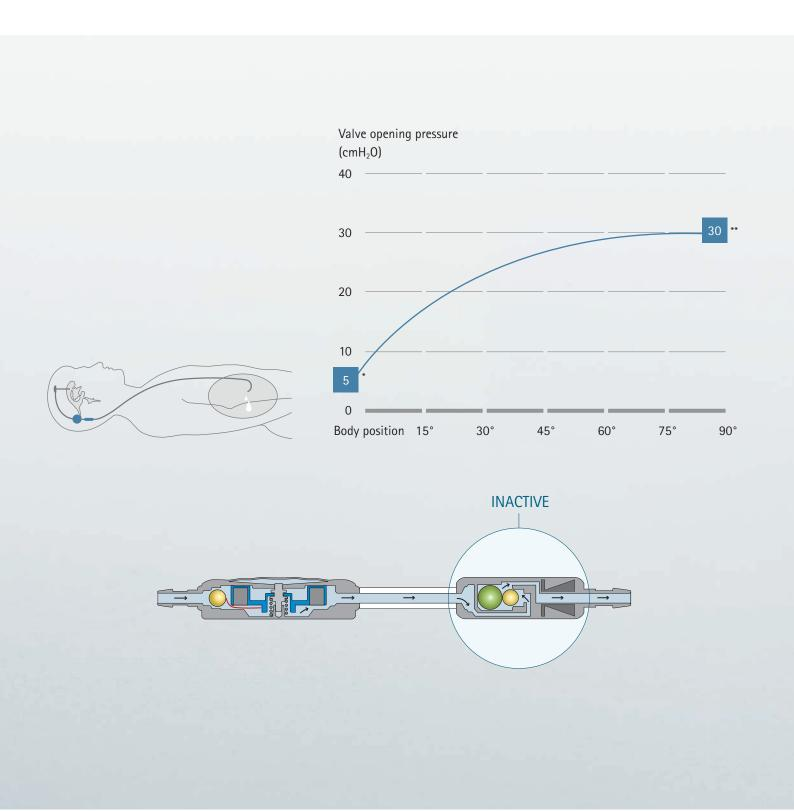
The gravitational unit is offered in different pressure levels.

The proGAV® 2.0 is a posture-dependent valve, meaning the opening pressure changes gradually to correspond with the patients body position. proGAV® 2.0 allows for complete customization of the patient's needs a specific opening pressure when the patient is lying down and an opening pressure for when the patient is upright.

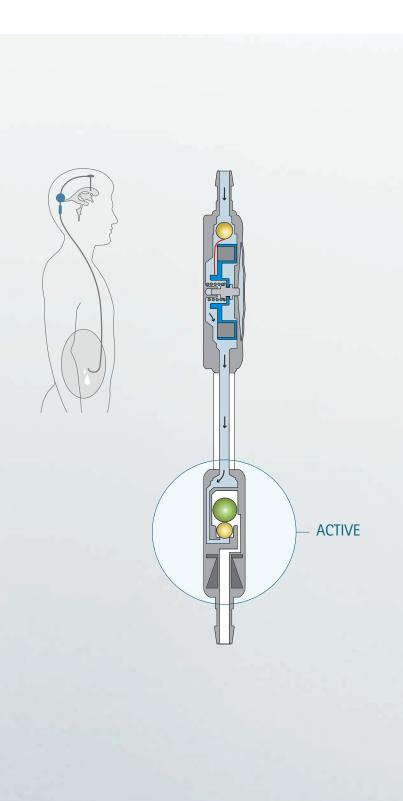


The functionality of *proGAV® 2.0* in different body positions is illustrated interactively in the Miethke App.

FUNCTIONALITY OF VALVE AND BODY POSITION







SUPINE POSITION

When the patient is in the supine position, only the adjustable unit is active and preset to $5 \text{ cmH}_2\text{O}^*$.

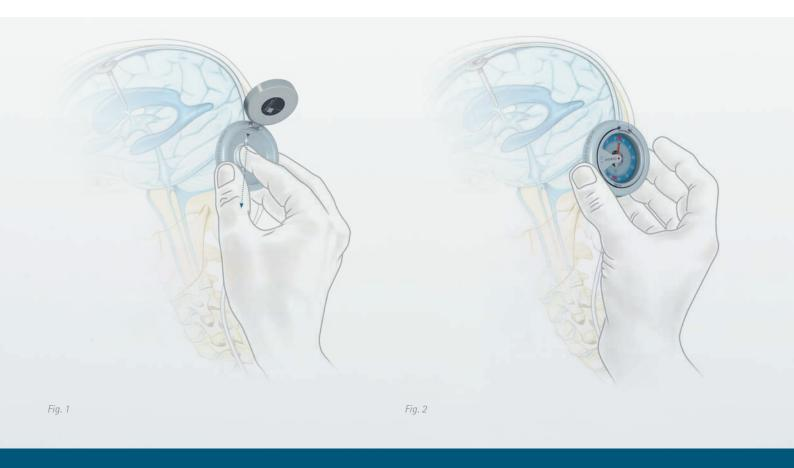
The gravitational unit is not active in this body position.

UPRIGHT POSITION

In the upright position, the gravitational and adjustable unit work together. As the patient sits up, the tantalum ball (presented in green) is activated within the gravitational unit and due to its gravitational forces causes an increase in the valve opening pressure.

In the example shown, a gravitational unit with 25 cmH $_2$ O has been selected. The total opening pressure therefore amounts to 30 cmH $_2$ O** when standing.

SOFT TOUCH INSTRUMENTS FOR VALVE ADJUSTMENT



LOCALIZATION AND SETTING IDENTIFICATION

The $proGAV^{\circledast}$ 2.0 Compass is used to localize the adjustable unit and identify current setting of the valve.

The Compass should be aligned over the valve with the aid of the integrated template – Compass lid is open.

After the adjustable unit has been localized with the finger, the $proGAV^{\otimes}$ 2.0 Compass is applied over the valve in the direction of flow (Fig. 1)

The closed Compass indicates the opening pressure setting (Fig. 2).



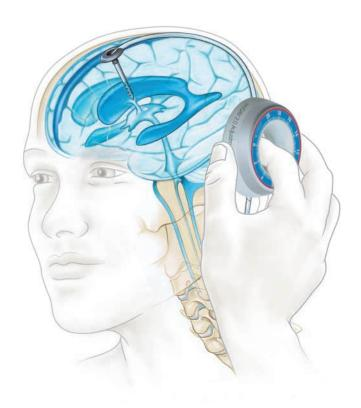


Fig. 3

ADJUSTING THE VALVE

The proGAV $^{\circ}$ 2.0 Adjustment Tool allows for an opening pressure of the adjustable unit to be set from 0 to 20 cmH $_2$ 0.

The *proGAV® 2.0 Adjustment Tool* should be positioned so that the desired opening pressure is reflected in the direction of the valve inlet connector.

The *proGAV® 2.0 Adjustment Tool* should be centered over the valve.

By pressing lightly with the finger on the adjustable unit, the mechanical "Active-Lock" mechaniscm is deactivated and the opening pressure is set. Releasing the finger pressure automatically locks the valve (Fig. 3).



Patient	Selection of pressure leve	els	Combined opening press	sure
	pregavz0	►SAZO►		\rightarrow
	Adjustable differential pressure unit	Gravitational unit (SHUNTASSISTANT® 2.0)		
Newborn and children up to 5 years	5	20	5	25
Children from 5 years	10	25	10	35
Adults	5	25	5	30
< 1.60 m	5	20	5	25
> 1.80 m	5	30	5	35
Adults from 65 years	5	20	5	25
< 1.60 m	5	15	5	20
> 1.80 m	5	25	5	30

All pressure levels shown here are in cmH₂0. This is a non-binding recommendation. The physician decides in each case individually.

OPENING PRESSURE RECOMMENDATION

The choice of the appropriate pressure level of $proGAV^{\circledast}$ 2.0 depends on several other factors, including age, degree of activity, size and stature of the patient. The values given apply

to mobile patients. For patients with little mobility or a high BMI, the gravitational unit should be chosen lower than recommended here.

WITH SA 2.0



Combination of adjustable unit with gravitational unit



* Recommendations should only be used as guideline as other settings may also be necessary depending on the patient and anatomy.


Connector: $d_0 = 1.9 \text{ mm}$ Adjustable unit: $d_0 = 4.5 \text{ mm}$ Gravitational unit: $d_0 = 4.2 \text{ mm}$

Art. No.	Adjustable unit	Gravitational unit
F)/0.40T	(5 cmH ₂ O presetting)	
FX642T	0 - 20 cmH ₂ 0	20 cmH₂0
Children up to 5 years old and adults over 65*	_	
FX643T	0 - 20 cmH ₂ 0	25 cmH₂0
Individuals between 5 and 65 years old*	_	

Art. No.	Adjustable unit (5 cmH ₂ 0 presetting)	Gravitational unit
FX410T	0 - 20 cmH ₂ 0	without
FX640T	0 - 20 cmH ₂ 0	10 cmH₂0
FX641T	0 - 20 cmH ₂ 0	15 cmH ₂ 0
FX644T	0 - 20 cmH ₂ 0	30 cmH₂0
FX645T	0 - 20 cmH ₂ 0	35 cmH₂0

WITH SA 2.0 AND DISTAL CATHETER

 Combination of adjustable unit and gravitational unit with an integrated distal catheter (1200 mm)



* Recommendations should only be used as guideline as other settings may also be necessary depending on the patient and anatomy.

Connector: d_o = 1.9 mm Adjustable unit: d_o = 4.5 mm Gravitational unit: d_o = 4.2 mm Catheter: d_i = 1.2 mm, d_o = 2.5 mm

Art. No.	Adjustable unit (5 cmH ₂ O presetting)	Gravitational unit
FX648T	0 - 20 cmH ₂ 0	20 cmH₂0
Children up to 5 years old and adults over 65*		
FX649T	0 - 20 cmH ₂ 0	25 cmH ₂ 0
Individuals between 5 and 65 years old*	_	

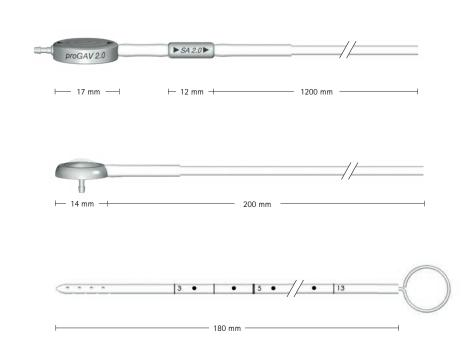
Art. No.	Adjustable unit (5 cmH ₂ 0 presetting)	Gravitational unit
FX417T	0 - 20 cmH ₂ 0	without
FX646T	0 - 20 cmH ₂ 0	10 cmH ₂ 0
FX647T	0 - 20 cmH ₂ 0	15 cmH ₂ 0
FX650T	0 - 20 cmH ₂ 0	30 cmH ₂ 0
FX651T	0 - 20 cmH ₂ 0	35 cmH ₂ 0





- Combination of adjustable unit and gravitational unit with an integrated distal catheter (1200 mm)
- Pediatric SPRUNG RESERVOIR** with an integrated distal catheter (200 mm)
- Ventricular catheter with introducing stylet (180 mm)
- Recommendations should only be used as guideline as other settings may also be necessary depending on the patient and anatomy.
- ** An additional valve in the base of the pediatric SPRUNG RESERVOIR makes it possible to flush the fluid only in the distal direction. This feature allows for controlling the patency of the ventricular catheter and the distal drainage.

Connector: $d_o = 1.9 \text{ mm}$ Adjustable unit: $d_o = 4.5 \text{ mm}$ Gravitational unit: $d_o = 4.2 \text{ mm}$ Catheter: $d_i = 1.2 \text{ mm}$, $d_o = 2.5 \text{ mm}$





pediatric SPRUNG RESERVOIR**

Art. No.	Adjustable unit (5 cmH ₂ O presetting)	Gravitational unit
FX583T	0 - 20 cmH ₂ 0	20 cmH₂0
Children up to 5 years old and adults over 65*		
FX584T	0 - 20 cmH ₂ 0	25 cmH ₂ 0
Individuals between 5 and 65 years old*	_	

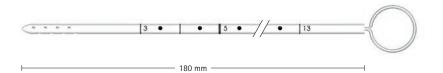
Art. No.	Adjustable unit (5 cmH ₂ O presetting)	Gravitational unit
FX580T	0 - 20 cmH ₂ 0	without
FX581T	0 - 20 cmH ₂ 0	10 cmH ₂ 0
FX582T	0 - 20 cmH ₂ 0	15 cmH ₂ 0
FX585T	0 - 20 cmH ₂ 0	30 cmH ₂ 0
FX586T	0 - 20 cmH ₂ 0	35 cmH ₂ 0

SHUNT SYSTEM WITH SA 2.0 AND PEDIATRIC SPRUNG RESERVOIR

- Combination of adjustable unit with gravitational unit, pediatric SPRUNG RESERVOIR** with an integrated distal catheter (1200 mm)
- Ventricular catheter with introducing stylet (180 mm)
- * Recommendations should only be used as guideline as other settings may also be necessary depending on the patient and anatomy.
- ** An additional valve in the base of the pediatric SPRUNG RESERVOIR makes it possible to flush the fluid only in the distal direction. This feature allows for controlling the patency of the ventricular catheter and the distal drainage.

Connector: $d_o = 1.9 \text{ mm}$ Adjustable unit: $d_o = 4.5 \text{ mm}$ Gravitational unit: $d_o = 4.2 \text{ mm}$ Catheter: $d_i = 1.2 \text{ mm}$, $d_o = 2.5 \text{ mm}$







pediatric SPRUNG RESERVOIR**

Art. No.	Adjustable unit (5 cmH ₂ O presetting)	Gravitational unit
FX636T	0 - 20 cmH ₂ 0	20 cmH₂0
Children up to 5 years old and adults over 65*		
FX637T	0 - 20 cmH ₂ 0	25 cmH₂0
Individuals between 5 and 65 years old*		

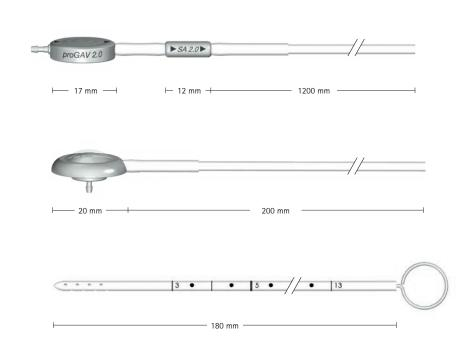
Art. No.	Adjustable unit (5 cmH ₂ O presetting)	Gravitational unit
FX633T	0 - 20 cmH ₂ 0	without
FX634T	0 - 20 cmH ₂ 0	10 cmH ₂ 0
FX635T	0 - 20 cmH ₂ 0	15 cmH₂0
FX638T	0 - 20 cmH ₂ 0	30 cmH ₂ 0
FX639T	0 - 20 cmH ₂ 0	35 cmH₂0






- Combination of adjustable unit with gravitational unit with an integrated distal catheter (1200 mm)
- SPRUNG RESERVOIR** with an integrated distal catheter (200 mm)
- Ventricular catheter with introducing stylet (180 mm)
- Recommendations should only be used as guideline as other settings may also be necessary depending on the patient and anatomy.
- **An additional valve in the base of the SPRUNG RESERVOIR makes it possible to flush the fluid only in the distal direction. This feature allows for controlling the patency of the ventricular catheter and the distal drainage.

Connector: $d_o = 1.9 \text{ mm}$ Adjustable unit: $d_o = 4.5 \text{ mm}$ Gravitational unit: $d_o = 4.2 \text{ mm}$ Catheter: $d_i = 1.2 \text{ mm}$, $d_o = 2.5 \text{ mmm}$





SPRUNG RESERVOIR**

Art. No.	Adjustable unit (5 cmH ₂ O presetting)	Gravitational unit
FX576T	0 - 20 cmH ₂ 0	20 cmH ₂ 0
Children up to 5 years old and adults over 65*		
FX577T	0 - 20 cmH ₂ 0	25 cmH ₂ 0
Individuals between 5 and 65 years old*		


Art. No.	Adjustable unit (5 cmH ₂ O presetting)	Gravitational unit
FX424T	0 - 20 cmH ₂ 0	without
FX574T	0 - 20 cmH ₂ 0	10 cmH₂0
FX575T	0 - 20 cmH₂0	15 cmH₂0
FX578T	0 - 20 cmH₂0	30 cmH₂0
FX579T	0 - 20 cmH ₂ 0	35 cmH₂0

SHUNT SYSTEM WITH SA 2.0 AND SPRUNG RESERVOIR

- Combination of adjustable unit with gravitational unit, SPRUNG RESERVOIR** with an integrated distal catheter (1200 mm)
- Ventricular catheter with introducing stylet (180 mm)
- Recommendations should only be used as guideline as other settings may also be necessary depending on the patient and anatomy.
- **An additional valve in the base of the SPRUNG RESERVOIR makes it possible to flush the fluid only in the distal direction. This feature allows for controlling the patency of the ventricular catheter and the distal drainage.

Connector: d_o = 1.9 mm Adjustable unit: d_o = 4.5 mm Gravitational unit: d_o = 4.2 mm Catheter: d_i = 1.2 mm, d_o = 2.5 mm







Art. No.	Adjustable unit (5 cmH ₂ O presetting)	Gravitational unit
FX629T	0 - 20 cmH ₂ 0	20 cmH₂0
Children up to 5 years old and adults over 65*		
FX630T	0 - 20 cmH ₂ 0	25 cmH ₂ 0
Individuals between 5 and 65 years old*		

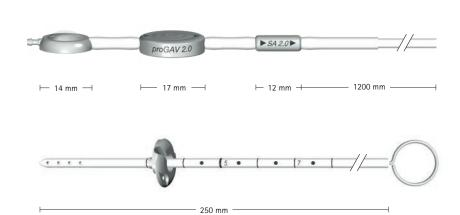
Art. No.	Adjustable unit (5 cmH ₂ 0 presetting)	Gravitational unit
FX626T	0 - 20 cmH ₂ 0	without
FX627T	0 - 20 cmH ₂ 0	10 cmH ₂ 0
FX628T	0 - 20 cmH ₂ 0	15 cmH ₂ 0
FX631T	0 - 20 cmH ₂ 0	30 cmH ₂ 0
FX632T	0 - 20 cmH ₂ 0	35 cmH ₂ 0





- Combination of adjustable unit with gravitational unit, pediatric CONTROL RESERVOIR** with an integrated distal catheter (1200 mm)
- Ventricular catheter with pediatric deflector and introducing stylet (250 mm)
- * Recommendations should only be used as guideline as other settings may also be necessary depending on the patient and anatomy.
- ** An additional valve in the inlet of the pediatric CONTROL RESERVOIR makes it possible to flush the fluid only in the distal direction. This feature allows for controlling the patency of the ventricular catheter and the distal drainage.

Connector: $d_o = 1.9 \text{ mm}$ Adjustable unit: $d_o = 4.5 \text{ mm}$ Gravitational unit: $d_o = 4.2 \text{ mm}$ Catheter: $d_i = 1.2 \text{ mm}$, $d_o = 2.5 \text{ mm}$





pediatric CONTROL RESERVOIR**

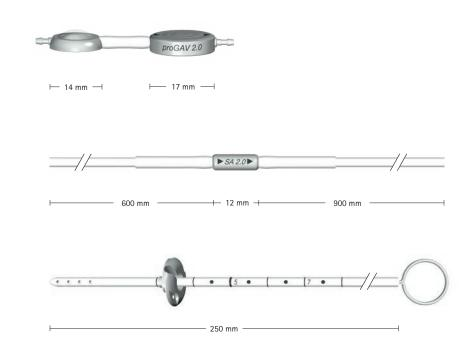
Art. No.	Adjustable unit (5 cmH ₂ O presetting)	Gravitational unit
FX609T	0 - 20 cmH ₂ 0	20 cmH₂0
Children up to 5 years old and adults over 65*		
FX610T	0 - 20 cmH ₂ 0	25 cmH₂0
Individuals between 5 and 65 years old*	_	

Art. No.	Adjustable unit (5 cmH ₂ O presetting)	Gravitational unit
FX606T	0 - 20 cmH ₂ 0	without
FX607T	0 - 20 cmH ₂ 0	10 cmH ₂ 0
FX608T	0 - 20 cmH₂0	15 cmH₂O
FX611T	0 - 20 cmH ₂ 0	30 cmH ₂ 0
FX612T	0 - 20 cmH₂0	35 cmH ₂ 0

SHUNT SYSTEM WITH SA 2.0 AND PEDIATRIC CONTROL RESERVOIR

- Adjustable unit with pediatric CONTROL RESERVOIR**
- Gravitational unit with integrated distal catheter (1200 mm)
- Ventricular catheter with pediatric deflector and introducing stylet (250 mm)
- Recommendations should only be used as guideline as other settings may also be necessary depending on the patient and anatomy.
- ** An additional valve in the inlet of the pediatric CONTROL RESERVOIR makes it possible to flush the fluid only in the distal direction. This feature allows for controlling the patency of the ventricular catheter and the distal drainage.

Connector: $d_o = 1.9 \text{ mm}$ Adjustable unit: $d_o = 4.5 \text{ mm}$ Gravitational unit: $d_o = 4.2 \text{ mm}$ Catheter: $d_i = 1.2 \text{ mm}$, $d_o = 2.5 \text{ mm}$





pediatric CONTROL RESERVOIR**

Art. No.	Adjustable unit (5 cmH ₂ O presetting)	Gravitational unit
FX558T	0 - 20 cmH ₂ 0	20 cmH ₂ 0
Children up to 5 years old and adults over 65*		
FX559T	0 - 20 cmH ₂ 0	25 cmH ₂ 0
Individuals between 5 and 65 years old*		

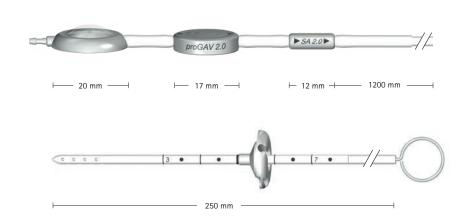
Art. No.	Adjustable unit (5 cmH ₂ 0 presetting)	Gravitational unit
FX556T	0 - 20 cmH ₂ 0	10 cmH₂0
FX557T	0 - 20 cmH ₂ 0	15 cmH₂0
FX560T	0 - 20 cmH ₂ 0	30 cmH₂0
FX561T	0 - 20 cmH ₂ 0	35 cmH₂0

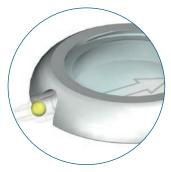




- Combination of adjustable unit and gravitational unit with CONTROL RESERVOIR** with an integrated distal catheter (1200 mm)
- Ventricular catheter with deflector and introducing stylet (250 mm)
- Recommendations should only be used as guideline as other settings may also be necessary depending on the patient and anatomy.
- **An additional valve in the inlet of the CONTROL RESERVOIR makes it possible to flush the fluid only in the distal direction. This feature allows for controlling the patency of the ventricular catheter and the distal drainage.

Connector: d_o = 1.9 mm Adjustable unit: d_o = 4.5 mm Gravitational unit: d_o = 4.2 mm Catheter: d_i = 1.2 mm, d_o = 2.5 mm





CONTROL RESERVOIR**

Art. No.	Adjustable unit (5 cmH ₂ O presetting)	Gravitational unit
FX602T	0 - 20 cmH ₂ 0	20 cmH₂0
Children up to 5 years old and adults over 65*		
FX603T	0 - 20 cmH ₂ 0	25 cmH ₂ 0
Individuals between 5 and 65 years old*	_	

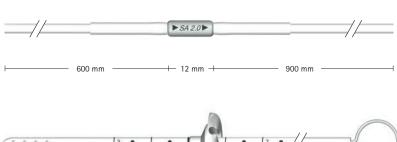
Art. No.	Adjustable unit (5 cmH ₂ O presetting)	Gravitational unit
FX431T	0 - 20 cmH ₂ 0	without
FX600T	0 - 20 cmH ₂ 0	10 cmH ₂ 0
FX601T	0 - 20 cmH ₂ 0	15 cmH₂0
FX604T	0 - 20 cmH ₂ 0	30 cmH₂0
FX605T	0 - 20 cmH ₂ 0	35 cmH₂0

SHUNT SYSTEM MIT SA 2.0 AND CONTROL RESERVOIR

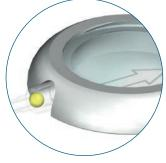
- Adjustable unit with integrated CONTROL RESERVOIR**
- Gravitational unit with integrated proximal (600 mm) and distal catheter (900 mm)
- Ventricular catheter with deflector and introducing stylet (250 mm)
- Recommendations should only be used as guideline as other settings may also be necessary depending on the patient and anatomy.
- ** An additional valve in the inlet of the CONTROL RESERVOIR makes it possible to flush the fluid only in the distal direction. This feature allows for controlling the patency of the ventricular catheter and the distal drainage.

Connector: $d_o = 1.9 \text{ mm}$ Adjustable unit: $d_o = 4.5 \text{ mm}$ Gravitational unit: $d_o = 4.2 \text{ mm}$ Catheter: $d_i = 1.2 \text{ mm}$, $d_o = 2.5 \text{ mmm}$









CONTROL RESERVOIR**

Art. No.	Adjustable unit (5 cmH ₂ O presetting)	Gravitational unit
FX551T	0 - 20 cmH ₂ 0	20 cmH₂0
Children up to 5 years old and adults over 65*		
FX552T	0 - 20 cmH ₂ 0	25 cmH ₂ 0
Individuals between 5 and 65 years old*		

Art. No.	Adjustable unit (5 cmH ₂ O presetting)	Gravitational unit
FX549T	0 - 20 cmH ₂ 0	10 cmH ₂ 0
FX550T	0 - 20 cmH ₂ 0	15 cmH₂0
FX553T	0 - 20 cmH ₂ 0	30 cmH ₂ 0
FX554T	0 - 20 cmH ₂ 0	35 cmH ₂ 0

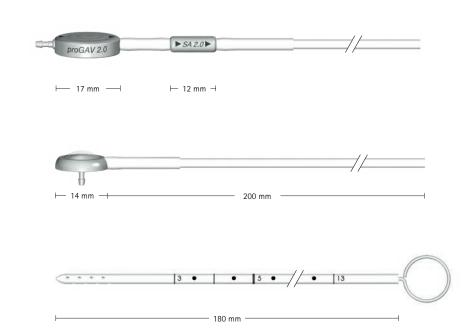




- Combination of adjustable unit and gravitational unit with distal catheter (1200 mm)
- Pediatric burrhole reservoir with integrated distal catheter (200 mm)
- Ventricular catheter and introducing stylet (180 mm)

 Recommendations should only be used as guideline as other settings may also be necessary depending on the patient and anatomy.

Connector: $d_o = 1.9 \text{ mm}$ Adjustable unit: $d_o = 4.5 \text{ mm}$ Gravitational unit: $d_o = 4.2 \text{ mm}$ Catheter: $d_i = 1.2 \text{ mm}$, $d_o = 2.5 \text{ mm}$

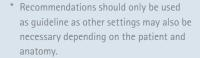


	_	
Art. No.	Adjustable unit (5 cmH ₂ O presetting)	Gravitational unit
FX570T	0 - 20 cmH ₂ 0	20 cmH ₂ 0
Children up to 5 years old and adults over 65*		
FX571T	0 - 20 cmH ₂ 0	25 cmH ₂ 0
Individuals between 5 and 65 years old*	_	

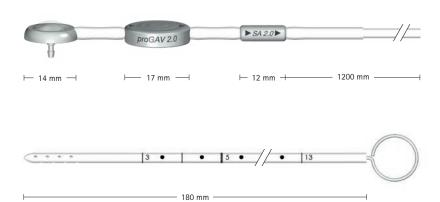
Art. No.	Adjustable unit (5 cmH ₂ O presetting)	Gravitational unit
FX445T	0 - 20 cmH ₂ 0	without
FX568T	0 - 20 cmH ₂ 0	10 cmH ₂ 0
FX569T	0 - 20 cmH ₂ 0	15 cmH₂0
FX572T	0 - 20 cmH ₂ 0	30 cmH ₂ 0
FX573T	0 - 20 cmH ₂ 0	35 cmH₂0

SHUNT SYSTEM WITH SA 2.0 AND PEDIATRIC BURRHOLE RESERVOIR

- Combination of adjustable unit with gravitational unit, pediatric burrhole reservoir with an integrated distal catheter (1200 mm)
- Ventricular catheter and introducing stylet (180 mm)



Connector: $d_o = 1.9 \text{ mm}$ Adjustable unit: $d_o = 4.5 \text{ mm}$ Gravitational unit: $d_o = 4.2 \text{ mm}$ Catheter: $d_i = 1.2 \text{ mm}$, $d_o = 2.5 \text{ mmm}$



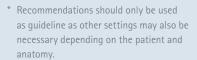
Art. No.	Adjustable unit (5 cmH ₂ O presetting)	Gravitational unit
FX622T	0 - 20 cmH ₂ 0	20 cmH ₂ 0
Children up to 5 years old and adults over 65*		
FX623T	0 - 20 cmH ₂ 0	25 cmH ₂ 0
Individuals between 5 and 65 years old*		

Art. No.	Adjustable unit (5 cmH ₂ 0 presetting)	Gravitational unit					
FX468T	0 - 20 cmH ₂ 0	without					
FX620T	0 - 20 cmH ₂ 0	10 cmH ₂ 0					
FX621T	0 - 20 cmH ₂ 0	15 cmH₂0					
FX624T	0 - 20 cmH ₂ 0	30 cmH₂0					
FX625T	0 - 20 cmH ₂ 0	35 cmH₂0					

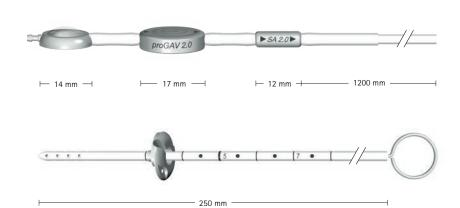




- Combination of adjustable unit with gravitational unit, pediatric prechamber with an integrated distal catheter (1200 mm)
- Ventricular catheter with pediatric deflector and introducing stylet (250 mm)



Connector: d_o = 1.9 mm Adjustable unit: d_o = 4.5 mm Gravitational unit: d_o = 4.2 mm Catheter: d_i = 1.2 mm, d_o = 2.5 mm



Art. No.	Adjustable unit (5 cmH ₂ O presetting)	Gravitational unit
FX596T	0 - 20 cmH ₂ 0	20 cmH₂0
Children up to 5 years old and adults over 65*		
FX597T	0 - 20 cmH ₂ 0	25 cmH₂0
Individuals between 5 and 65 years old*	_	

Art. No.	Adjustable unit (5 cmH ₂ O presetting)	Gravitational unit			
FX438T	0 - 20 cmH ₂ 0	without			
FX594T	0 - 20 cmH ₂ 0	10 cmH ₂ 0			
FX595T	0 - 20 cmH ₂ 0	15 cmH₂0			
FX598T	0 - 20 cmH ₂ 0	30 cmH ₂ 0			
FX599T	0 - 20 cmH ₂ 0	35 cmH₂0			


SHUNT SYSTEM WITH SA 2.0 AND PRECHAMBER

- Adjustable unit with prechamber
- Gravitational unit with integrated proximal (600 mm) and distal catheter (900 mm)
- Ventricular catheter with deflector and introducing stylet (250 mm)



Connector: $d_o = 1.9 \text{ mm}$ Adjustable unit: $d_o = 4.5 \text{ mm}$ Gravitational unit: $d_o = 4.2 \text{ mm}$ Catheter: $d_i = 1.2 \text{ mm}$, $d_o = 2.5 \text{ mmm}$







Art. No.	Adjustable unit	Gravitational unit
	(5 cmH₂O presetting)	
FX539T	0 - 20 cmH ₂ 0	20 cmH₂0
Children up to 5 years old and adults over 65*		
FX540T	0 - 20 cmH ₂ 0	25 cmH ₂ 0
Individuals between 5 and 65 years old*		

Art. No.	Adjustable unit (5 cmH ₂ O presetting)	Gravitational unit				
FX537T	0 - 20 cmH ₂ 0	10 cmH ₂ 0				
FX538T	0 - 20 cmH ₂ 0	15 cmH₂0				
FX541T	0 - 20 cmH ₂ 0	30 cmH ₂ 0				
FX542T	0 - 20 cmH ₂ 0	35 cmH ₂ 0				

- proGAV® 2.0 Adjustment Tool
- proGAV® 2.0 Compass
- proGAV® 2.0 Tool Set
- proGAV® Check-mate, re-sterilisable



proGAV® 2.0 Adjustment Tool



proGAV® 2.0 Compass



proGAV® 2.0 Tool Set



proGAV® Check-mate

Art. No.	Tools
FX400T	proGAV® 2.0 Adjustment Tool
FX401T	proGAV® 2.0 Compass
FX404T	proGAV® 2.0 Tool Set (contains FX400T and FX401T)
FV409T	proGAV® Check-mate, re-sterilisable
on request	proGAV® 2.0 X-ray template and pressure recommendation card





- proSA® Adjustment Tool
- proSA® Verification Tool



proSA® Adjustment Tool



proSA® Verification Tool

Art. No.	Tools
FV790T	proSA® Adjustment Tool
FV791T	proSA® Verification Tool

proSA®

- proSA® Tool Set
- proSA® Masterdisc
- proSA® Compass
- proSA® Adjustment Disc
- proSA® Check-mate, re-sterilisable



proSA® Tool Set



proSA® Masterdisc



proSA® Compass



proSA® Adjustment Disc



proSA® Check-mate

Art. No.	Instruments
FV792T	<i>proSA® Tool Set</i> (contains FV790T - FV791T, FV793T - FV795T)
FV793T	proSA® Masterdisc
FV794T	proSA® Compass
FV795T	proSA® Adjustment Disc
FV796T	proSA® Check-mate, re-sterilisable
on request	proSA® X-ray template and pressure recommendation card







NEUROSURGERY

WE UNDERSTAND THE GRAVITY OF THE SITUATION.

GRAVITATIONAL VALVES BY MIETHKE

AESCULAP® - a B. Braun brand

OUR SHUNT SYSTEMS - YOUR CHOICE

miniNAV® Accessories				Differential pres- sure valve, specifi- cally for premature babies and new- borns or bedridden or non-mobile patients				>	,		>	*		>		
SWITCH	1			Gravitational Dii valve with large sur flow volumes for cal CSF ba or		>	>		>			>		>	>	
SHUNT- DUAL ASSISTANT® 2.0 Valve		- Sense		Gravitational unit for integration into shunt systems in order to avoid excess drainage		>	>	>	>			>		>	>	
<i>GAV</i> ® 2.0				Gravitational valve for the treatment of hydrocephalus		>	>	>	>			>		>	>	
proGAV®2.0				Adjustable differ- ential pressure valve with gravi- tational unit			>	>	>		>	>		>	>	
proSA®		A		Adjustable gravitational unit with differential pressure valve			>	>	>		>	>		>	>	
			Description		Indication	LP	HAN	Pediatric HC	Adult HC	Patient	Lying	Active	Feature	3-Tesla MR Conditional	Gravitational unit	0 4 5 : 10 0

^{*} in combination with SHUNTASS/STANT® 2.0 or proSA®







SENSOR RESERVOIR SENSOR PRECHAMBER

TELEMETRIC SHUNT CONTROL - READING INNER VALUES

Manufacturer acc. to MDD 93/42/EEC

■ CHRISTOPH MIETHKE GMBH & CO. KG

Christoph Miethke GmbH & Co. KG | Ulanenweg 2 | 14469 Potsdam | Germany Phone +49 331 62083-0 | Fax +49 331 62083-40 | www.miethke.com

AESCULAP® - a B. Braun brand

Distributed by
Aesculap AG | Am Aesculap-Platz | 78532 Tuttlingen | Germany
Phone +49 7461 95-0 | Fax +49 7461 95-2600 | www.aesculap.com

The product trademarks "GAV", "miniNAV", "proGAV", "proSA" and "SHUNTASSISTANT" are registered trademarks of Christoph Miethke GmbH & Co. KG in the majority of the world. For more detailed information please contact us: info@miethke.com. The main product trademark "Aesculap" is a registered trademark of Aesculap AG.

Subject to technical changes. All rights reserved. This brochure may only be used for the exclusive purpose of obtaining information about our products. Reproduction in any form partial or otherwise is not permitted.